



Safe Harbor Statement



Materials and information provided during this presentation may contain forward-looking statements. These statements are based on current expectations, forecasts and assumptions that are subject to risks and uncertainties which could cause actual outcomes and results to differ materially from these statements.

Risks and uncertainties include general industry and market conditions, domestic and international economic conditions such as interest rate and currency exchange fluctuations. Risks and uncertainties particularly apply with respect to product-related forward-looking statements. Product risks and uncertainties include, but are not limited to, technological advances, regulatory environment and patents obtained by competitors. Challenges inherent in new product development include but are not limited to completion of clinical trials; claims and concerns about product safety and efficacy; obtaining regulatory approvals; domestic and foreign healthcare reforms; trends toward managed care and healthcare cost containment; and governmental laws and regulations affecting domestic and international operations. Also, for products that are approved, there are manufacturing and marketing risks and uncertainties, which include, but are not limited to, inability to build production capacity to meet demand, unavailability of raw materials, and failure to gain market acceptance. You are cautioned not to place undue reliance on these forward-looking statements, which reflect our opinions only as of the date of the meeting.

Lupin Limited does not undertake any obligation to update forward-looking statements to reflect new information, future events, or otherwise after the date thereof.





Q2FY25 Performance

Q2FY25: Key Growth Metrics



Strong execution on all fronts

Key Metrics Business Performance INR mn



11% YoY



42% YoY

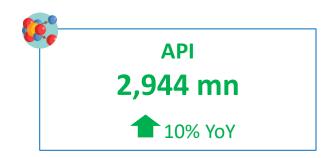


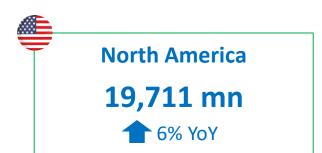
6 mn
ome²
15.5%
Margin

1 74% YoY













1. EBITDA margin excludes Forex and Other Income on Net Sales as base; Arrows indicate Growth / degrowth

23.8%

Margin

2. Net income is after adjusting NCI stake from PAT

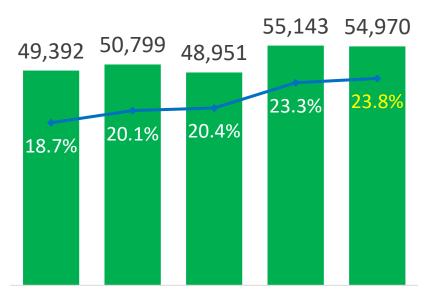
Q2FY25: Key Developments



Consistent trajectory of improved profitability

Financials

Sales* and EBITDA margin Trajectory



Q2FY24 Q3FY24 Q4FY24 Q1FY25 Q2FY25

■Sales → EBITDA margin**

Key Launches

Mirabegron (50mg)

Generic of Myrbetriq®

Doxorubicin HCL Liposome Inj. Generic of Doxil® (Liposomal)

Business Development

- Successful Completion of Phase 3 Trials for Ranibizumab Biosimilar
- Acquisition of 9 brands of Medical Nutritional Institute in S. Africa
- Received Canada Health Approval for Biosimilar Pegfilgrastim

Compliance

US FDA

 Pithampur Unit-I & Pune Biotech facility inspections during the quarter; Responses submitted

Others

- Received approval for:
 - Goa MHLW-PMDA (Japan)
 - o Pithampur Unit-II Germany

^{*}excludes Other Operating Income

** EBITDA margins exclude Fx and Other Income on
Net Sales as base

Q2FY25 Financial Snapshot



Sales Mix

1,629,

3%

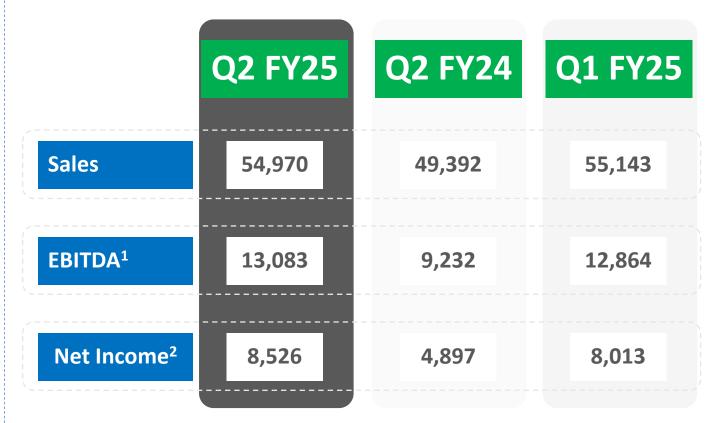
Revenue (In INR mn and %) India, 20,096, 37% API, 2,944, 5% Growth Growth

Markets,

4,896, 9%

Key Financials





EMEA,

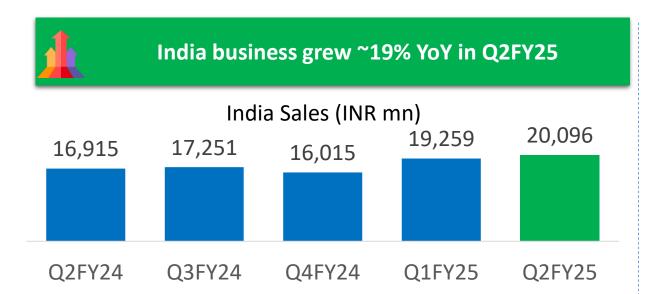
5,693,

10%

¹ EBITDA excludes Fx and Other income

India: Outperforming market growth





Outperformance in Diabetes, Cardiology, Respiratory & GI

- India Rx business up 10.9% vs IPM growth of 8%¹ during the quarter (10.8% in H1FY25 vs IPM growth of 8.4%³)
- Key segments including Diabetes, Cardiology,
 Respiratory, GI & VMS grew faster than market
- Diabetes segment grew ~19% vs IPM growth ~9%1
- In-licensed % of India Rx sales ~12% H1FY25



Leveraging chronic leadership with improved productivity







- Chronic segment (~62% of sales) grew 13.5% YoY vs
 IPM growth of 9.4%¹ during the quarter
- Volume growth of 3.5% during the quarter

Healthy pipeline of launches in FY25

New Launches - H1FY25



1 in Neuro/CNS



 $\stackrel{ ext{\clime}}{m{4}} \mathbf{1}$ in Cardiac



- Ranked #3 in New Product introductions in IPM²
- Total sales force ~10,000 (includes total MRs ~7,700)

India: Amplifying our Core



Lupin prescription business is positioned to outperform IPM with key drivers in place



Enhancing penetration and reach

- Maximizing Chronic therapy focus
- Sales force expansion
- Grow new areas such as Biosimilars
- Target Alliances/M&A/inorganic activities mid size companies, brands & portfolios



New Product Pipeline

- In-house pipeline of novel assets
- In-license via partnerships



Expanding footprint

 Partnering in e-commerce, organized retail and institutional business Enabling end to end healthcare ecosystem and access for the patient

Business Verticals



CHC Portfolio catering to GI, VMS, Cough/cold therapies





Diagnostics platform expanding across India





Going beyond the pill with digital offering and patient neuro-rehab



Empowering community



Building capacity of HCPs and empowering patients by education and PSPs¹







Digitally assisting retailers and channel partners



North America: Delivering on Complex Generics



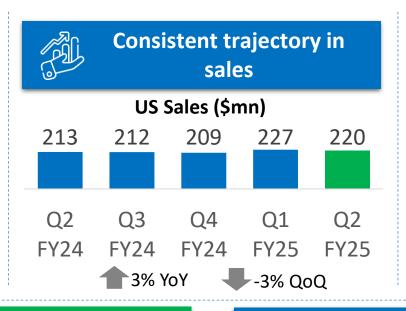


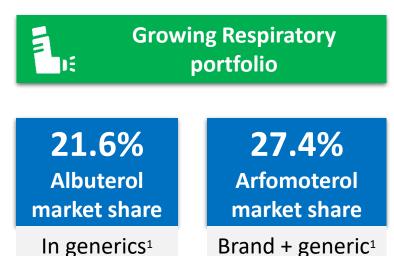
Leadership: 4.1% TRx volume share in U.S.¹



leadership







Key Highlights

- Continued trajectory of profitable growth
- Volume led growth in base products offset by additional Gx competition and high channel inventory in certain key products
- Successful launch of gMyrbetriq® (50mg) with co-exclusivity

Continued momentum led by investments in complex Gx, 505(b)(2) and biosimilars

- Share of complex portfolio at ~40% of sales during the quarter. 2/3rd of R&D spend on complex generics
- ~66% of products marketed are ranked in Top 3
- Strong pipeline 40+ Injectables and 20+ inhalation
- 49 FTFs incl. 17 exclusive FTFs

Continued cost optimization initiatives to improve profitability

Other Markets: Key Highlights



Consistent growth in Key Markets

EU

- Strong double-digit growth witnessed in UK
- Growth driven by higher Luforbec® & NaMuscla®



- 8th largest generics player¹
- Revenues up 11% YoY4 (16% in INR)



- 4th largest generics player²
- Revenues up 10% YoY⁴
- Launched 4 products in H1FY25



- BRL ~62mn sales⁴ in Q2FY25 (flat QoQ growth)
 Rank 2nd in reference market³



- Revenues up 166% YoY⁴ Growth driven by higher Ophthalmic and tender sales



- Revenues up 13% QoQ⁴ Growth driven by Respiratory, Women's health and oncology



Strong Global Institutional business growth driven by higher Anti-TB sales

Innovation and Quality



R&D pivoting towards complex generics and biosimilars

Substantial Capabilities to become CGx powerhouse

- Inhalation: Global presence with end-to-end capabilities of MDIs, DPIs, Soft-Mist Inhalers, Nasal Sprays and Nebules
- Injectables: Robust pipeline of peptide, iron colloid, depot, liposomal and 505(b)(2) injectable products in development
- **Biosimilars:** A fully vertically-integrated commercial-stage company with regulated market approvals and launches

Long term Goals

Complex Generics: Launches in Regulated Markets by 2028

 20 complex product launches in the areas of inhalation, injectables, ophthalmics

Biosimilar and Novel Complex Products: By 2028

- Complete 3 biosimilar filings in regulated markets
- Launch 10 novel complex pipeline products in India

Achieve Best-in-Class Quality

Recent Track Record

Successful outcomes in last 6 months

- Successful completion of FDA inspection at Nagpur Unit-II
- EIR for Aurangabad, Dabhasa & Somerset received

2 Warning Letter affected sites:

Tarapur / Mandideep Unit-1 remediation completed

Our Quality Goals

- Regulatory Compliance: Target all sites to have satisfactory compliance status within FY25
- Conduct Quality Audits of suppliers regularly and provide mandatory cGMP Training to all relevant employees

Key Financial Metrics: Quarterly Trend









P&L Highlights Q2 FY25



Amount in INR mn	Q2'FY25	% of Sales	Q2'FY24	% of Sales	YoY Growth	Q1'FY25	% of Sales	QoQ Growth
Net Sales	54,970	100.00%	49,392	100.00%	11.3%	55,143	100.00%	-0.3%
Other operating income	1,757	3.2%	994	2.0%	76.8%	860	1.6%	104.3%
Total revenue	56,727	103.2%	50,386	102.0%	12.6%	56,003	101.6%	1.3%
Gross Profit (excl. other operating income)	38,071	69.3%	32,365	65.5%	17.6%	37,697	68.4%	1.0%
EBITDA ¹	13,083	23.8%	9,232	18.7%	41.7%	12,863	23.3%	1.7%
Net Income for the period ²	8,526	15.5%	4,897	9.9%	74.2%	8,013	14.5%	6.4%

- 1. EBITDA excludes Fx and Other income. EBITDA margins is calculated as EBITDA on Net Sales as base
- 2. Net income is after adjusting NCI stake from PAT

P&L Highlights H1 FY25



Amount in INR mn	H1'FY25	% of Sales	H1'FY24	% of Sales	YoY Growth
Net Sales	110,113	100.0%	96,813	100.0%	13.7%
Other operating income	2,617	2.4%	1,714	1.8%	52.7%
Total revenue	112,730	102.4%	98,527	101.8%	14.4%
Gross Profit (excl. other operating income)	75,768	68.8%	63,378	65.5%*	19.5%
EBITDA ¹	25,946	23.6%	17,797	18.4%*	45.8%
Net Income for the period ²	16,539	15.0%	9,420	9.7%*	75.6%

- 1. EBITDA excludes Fx and Other income. EBITDA margins is calculated as EBITDA on Net Sales as base
- 2. Net income is after adjusting NCI stake from PAT
- * Gross Margins, EBITDA margins & Net Income margins adjusted for ex-NCE income in H1FY24 at 64.7%, 16.6% & 8.1% respectively





Lupin at a Glance

Lupin Today



Operating from a position of strength

Global Presence



12th
Largest Generic
Company

(by sales1)



\$2.4 bn

Annual sales in FY24⁶



\$459 mn

EBITDA in FY24⁶



23,000+ Lupinytts

Reaching lives in **100+** countries

Local Leadership



Largest in the US

(by prescriptions²)

7th India Pharma Market Rank

(by sales⁴)



8th

Largest South Africa Gx

GX

(by sales⁵)

With Global Infrastructure

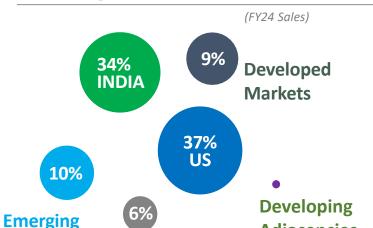
15 Manufacturing Sites

(by sales 3)

R&D Sites

across India, the US, Netherlands, Brazil and Mexico

Geographically Diverse



And Growing Sustainably

S&P Global

Markets

Lupin achieved S&P Global 2024 ESG Score of 76/100 (Industry Avg 30/100 and Last Year Lupin CSA Score 65⁷/100)

100% sites in India successfully covered with ISO 14001 and 45001 certification



API

58MW Renewable energy capacity by FY25

Adjacencies

^{1 -} Global ranking based on LTM Sept'24 sales | 2 - IQVIA Qtr TRx Sept-24 7. CSA Score without modelling

Vision



A pharmaceutical company focused on delivering high quality medicines to patients around the world

United States

pipeline in Complex platforms (Inhalation, Biosimilars and Injectables); Scaled product platforms in legacy oral, ophthalmic and dermatology

Global Developed Markets

efficiency and
presence driving
leverage on capital
investment and R&D
across platforms
through markets with
similar regulatory
regimes
(UK, Europe, Canada
and Australia)

India Region

Delivering innovative
brands and above
market Growth
through organic and inorganic means;
establishing strategic
market adjacencies

Other Emerging Markets

a partner of choice in
South Africa, Brazil,
Mexico, Philippines;
Enhancing access to
medicines in anti-TB and
ARV in low and middle
income nations

API

Meaningful scale
achieving competitive
costs to serve internal
as well as external
customers and
contribute
meaningfully to Global
Public Health

Continuous Improvement Culture

Best in Class Global Quality

Lupin's ESG Update



Progressing steadily in reaching our ambitious long-term ESG targets

ESG	Goal
------------	------

Status FY 2024

Key Highlights in H1FY25



Climate Change ¹

38% GHG Reduction by 2030

21% GHG Reduction

2 fo

21 MW of renewable solar open access successfully signed for Tarapur facility in Maharashtra.



Water

50% recycling by 2025

44% recycling



Waste²

70% coprocessing by 2025

89% coprocessing



Diversity³

15% Women by 2030

9% Women



Supplier Audit⁴

100% Suppliers by 2025

250 tier 1 suppliers



Education & Awareness⁵

1 Million Patients 20K doctors

557,013 Patients 9,247 doctors



Rooftop Solar of **1 MW capacity** started at Nagpur and Tarapur sites



7 Indian sites covered with Human Rights Assessment. 5 sites retained **Platinum Ratings** & 2 site improved from **Gold to Platinum**




50,000+ people covered under "Lives Program" - focusing on improving availability, accessibility, and utilization of healthcare services to marginal people

ESG: Ratings update in FY24



Committed to accountability and public disclosure of ESG initiatives.

Our performance is reflected in year-on-year progress across ESG ratings











30/100

S&P Global ESG Score

Industry CSA Score Average

76/₁₀₀

Data Availability: Very High

Lupin Limited
Pharmaceuticals

Sustainability Yearbook Member

S&P Global Corporate Sustainability Assessment (CSA) Score 2023

S&P Global CSA Score 2023: 69/100
Score date: February 7, 2024
The S&P Global Corporate Sustainability Assessment (CSA) Score is the S&P Global ESG Score without the inclusion of any modelling approaches.
Position and scores are industry specific and reflect exclusion screening criteria.
Learn more at https://www.spglobal.com/esg/csa/yearbook/methodology/






Lupin – Awards and Accolades



- 'Breakthrough Launch of the Year' Award (brand Valentas) at the National Feather Healthcare and Pharma Awards in
 association with the Economic Times
- Humrahi, Lupin's Patient Support Program for Diabetes Management, recognized as a 'Patient-Centric Pharma Program in Diabetes Care' by the IHW Council
- JAI, Lupin's Digital Asthma Educator platform, won the 'Big Impact Award' curated by Big FM and as the 'Best Customer Experience Platform' at the Global CX Summit India
- Novashakti won the 'Patient-centric Campaign of the Year' award at the India Health Summit
- Excellence in Pharma Exports (API) Award at ASSOCHAM Pharma Summit 2024
- Two Gold awards at National Awards for Manufacturing Competitiveness
- Two Platinum Awards won at the National Six Sigma Competition organized by CII
- Platinum, Gold, and Silver Awards won at the National Technology Competition organized by CII
- Vinita Gupta recognized as one of 'India's 50 Most Powerful Women in Business' by Fortune India
- Vinita Gupta featured in 'The She List, Top 100 Women Achievers of India' by India Today
- Vinita Gupta recognized as one of the "Most Powerful Women in Business" by Fortune India
- Lupin Supply Chain team won the Best Integrated Business Strategy of the year Award
- Team Pithampur won two Gold Awards at the 20th Edition of CII National Circle Competition





Thank You

Registered Address

3rd Floor, Kalpataru Inspire, Off Western Express Highway, Santacruz (East), Mumbai - 400055, India

Phone: +91 22664 02323 | Fax: +91 22664 02051

lupin.com

youtube.com/c/LupinGlobal

X.com/LupinGlobal



inkedln.com/company/lupin